A model based approach for construction process modelling

Vesa KARHU LicTech Senior research scientist VTT Building and Transport FIN-02044 VTT Finland vesa.karhu@vtt.fi



VTT 1990-BRI, Japan, 1997-1998

Summary

Process modelling methods have been developed for describing different aspects of industrial and other processes. Each method has a specific scope for which it has been designed. Used outside this scope the method may prove quite inadequate. The generic construction process modelling method GEPM has been developed as a synthesis of features of other methods. GEPM is flexible in a sense that the conceptual model can be changed in order to achieve specialised additional features when needed. The database implementation supports this approach as well as it enables the users to interact with the developed process models through views. The chosen views correspond to scheduling, IDEF0, and flow methods. GEPM can be used for describing partly company specific quality systems with reference models, which can be converted into project specific models using certain rules and finally these specific models become schedules.

KEYWORDS: process, modelling, conceptual, model, generic, view, database, usage, scenario

1 Introduction

A number of methods for process modelling have been used to model construction projects. Process modelling is needed for various purposes, for instance for designing, planning, controlling and improving the processes. The construction industry has a number of characteristics; projects have many participants, which change [1] from one project to another, the building is in many cases unique. Processes, or actually projects, have been described at a general or at a specific level. Common methods in practice are scheduling and project planning methods using applications such as MS Project and Primavera. IDEF0 [2,3] has in particular in R&D been used for describing activities and information and product flows between the activities [4, 5]. Moreover, attempts to improve the project management have been undertaken, for instance the so-called process protocol work [6,7].

Modern database tools and product modelling techniques offer new ways to develop methods which could serve the modelling requirements of several different views at the same time, by storing the models in a database format and allowing different views into the databases. This approach for process modelling can be compared to advanced CAD tools based on databases. The drawings in paper format are difficult to manage whereas drawings for instance in varying scales may be produced from a database directly. In order to overcome the deficiencies of existing methods, a new process modelling method called GEPM (generic process modelling method) has been suggested by Karhu [8].

The objectives of this paper are to describe the GEPM method at a general level, and to propose guidelines and a usage scenario for GEPM. This paper present the intermediate results of an on-going



international research project called MoPo (Models for the Construction Process). The overall aim of MoPo is to develop IT-based modelling tools and methods for construction process analysis and planning as well as adaptable models and methods which can be reused in a modular way as parts of company and project specific modelling efforts [9].

2 Development of GEPM

The generic process modelling method GEPM was originally developed as a synthesis method of features of six existing process modelling methods that have been used or proposed for construction process modelling [8] as scheduling, simple flow method [10], IDEF0 [3], IDEF0v [11], IDEF3 [12] and PetriNets [13, 14, 15]. The scheduling method is the name used here to denote the familiar project planning or scheduling technique, for instance critical path, resource levelling, precedence method, PERT, etc.

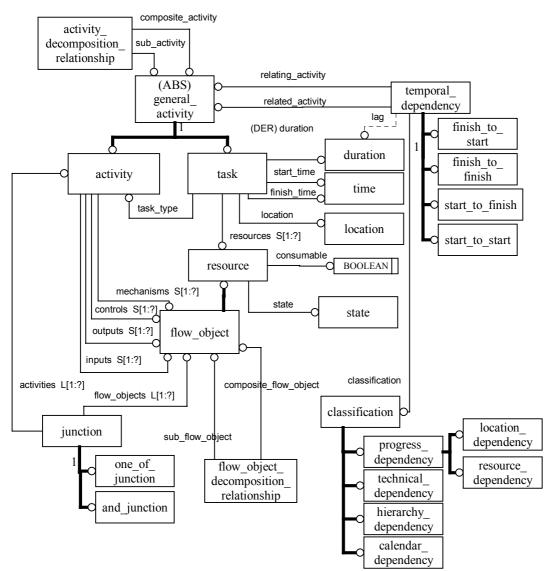


Fig. 1. Conceptual model of GEPM.

One of the main concepts in the GEPM method is the distinction of an activity and a task. In GEPM, a task has a type, which is an activity. The activity is similar to the activity in the IDEF0 method and the task is similar to a task in the scheduling method. The flow object as defined here can function as an input, output, control, or mechanism for the activity. In addition to the concepts

borrowed from other methods, the analysis of one case project data [16] showed that the concepts of location of task and classification of temporal dependencies between are also needed. The conceptual model of GEPM is shown in Figure 1 as an EXPRESS-G diagram [17].

3 Prototype application, views and data exchange

The prototype application called GEPM browser was developed using the Lotus Notes platform. The GEPM browser can use and generate views as follows: schedule, dependency table, simple flow diagram, and IDEF0 diagram.

The reason why these views, and not all constituent methods, have been chosen is that it has become clear in the interviews with the companies participating in the MoPo-project that these particular views are important and useful. Figure 2 shows schematically the user interfaces or views of the GEPM browser. The dependency table is generated with the GEPM browser and exists only in conjunction with tasks.

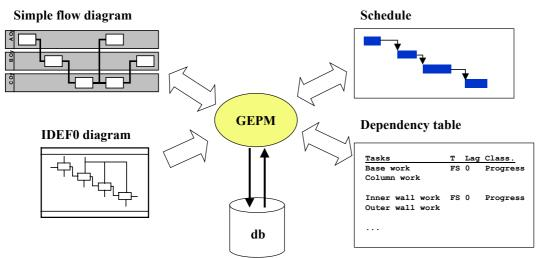


Fig. 2. Views for different purposes chosen in this paper.

Table 1. GEPM concepts vs. concepts in other methods.	Table 1. GEPM	concepts vs.	concepts in	other methods.
---	---------------	--------------	-------------	----------------

GEPM	Scheduling method	Simple flow method	IDEF0
activity	-	activity	activity
task	task	-	-
task type	-	-	-
activity decomposition relationship	task decomposition relationship	-	activity decomposition relationship
flow object	-	flow	icom
input	-	input of	input
output	-	output of	output
control	-	-	control
mechanism	-	person	mechanism
resource	resource	-	-
flow object decomposition relationship	-	flow decomposition relationship	icom decomposition relationship
state	-	-	-
temporal dependency	temporal dependency	-	-
dependency classification	-	-	-
location	-	-	-

The main concepts, either entities or their attributes, that can be handled in the prototype are shown in more detail in Table 1. The browser (in fact an object browser) can be used to create activities, hierarchies, and tasks and dependencies, in other words a complete model. The other user interfaces can be obtained through data exchange with corresponding software applications.

4 Using GEPM in practice

4.1 Case scenario

The basic principles of how to use GEPM have been described in papers [8, 18]. This chapter discusses a possible scenario for using GEPM in practice and how to re-use existing process solutions in a company.

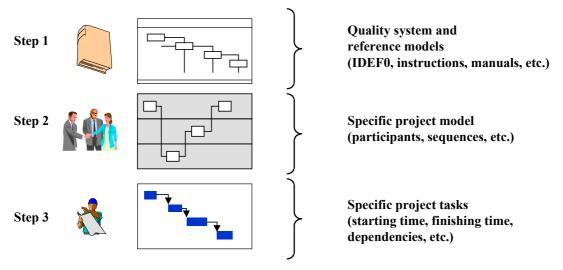


Fig. 3. Usage scenario for GEPM.

Figure 3 depicts one usage scenario for GEPM, consisting of three steps. Quality systems, in step 1, have been developed and are in use in many companies, not only in construction companies but also in manufacturing companies, design and engineering consultancies, etc. Quality systems often contain manuals, checklists and instructions about how to perform certain operations, to help in deciding responsibility limits, etc. The IDEF0 method can be used to describe parts or certain aspects of the quality system in a formal way. There could be a number of different alternatives for various purposes documented in the quality system with a number of related documents and instructions. The GEPM browser can be used to store this information in a database format. The users interact with the quality system through views such as the IDEF0 view.

In step 2, a project specific model can be created from the reference model or the quality system using the simple flow method to emphasise participants, possible sequences of activities, etc. Here the GEPM browser works as a converter of the general process model into a project specific model. All necessary information is stored in the GEPM database as well.

Further, in step 3, the specific project model is then scheduled for the actual work. Similar to the procedure in the earlier steps, the schedule is stored in the GEPM database. At this stage, the process starting from the quality system is documented in one database.

4.2 View conversions

Conversions between the different views, Figure 2, are of importance and constitute the principles of how to model using GEPM. In principle, GEPM has two basic types of entities: activities and tasks. These are orthogonal in the sense that they do not have common attributes, except for the

inheritance of temporal dependencies from the abstract upper class 'general activity'. Activities may be modelled either using the simple flow view or the IDEF0 view. Considering a simplified IDEF0 example (Figure 4), converting from IDEF0 to simple flow means a reduction of the information contained in the model because the control concept is not converted and thus lost. This is because control is not part of the simple flow method. On the other hand, if the feedback 'Reinforcement' was modelled as input to the activity 'Place formwork', it would become a part of the model in the simple flow view. Thus, the conversions depend on the modelling choices, i.e. the way in which the modelling work is done. Another difference concerns the hierarchy feature, which is not part of the simple flow method.

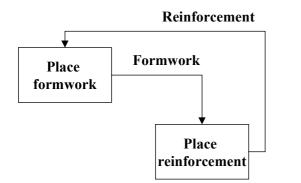


Fig. 4. The modelling of feedback in IDEF0.

5 Conclusions

The hierarchy functions as an abstraction mechanism in IDEF0 and may be interpreted also in such a way that certain activities are grouped together. In practice, in a conversion from IDEF0 to simple flow, the user selects the level of activities, which shall be converted. The developed prototype application supports this kind of procedure. The resulting simple flow views may thus represent the different levels of hierarchy of the IDEF0 submodel but only one level at a time.

GEPM can be used to describe a process of a construction project. The logical consequences of the conversion procedures are that modelling rules and guidelines are needed, and that experience in modelling is essential.

Future improvements of GEPM would require a support for more modelling methods such as Petri Nets in form of conversion rules and guidelines. Naturally, the GEPM browser needs improvements as well. Finally, the concepts and the prototype should be thoroughly tested in authentic projects.

References

- 1. Lahdenperä, P. Reorganizing the building process. The holistic approach. PhD Thesis. VTT Publications 258. Technical Research Centre of Finland (VTT). Espoo, Finland, 1995.
- 2. ICAM. Integrated computer-aided manufacturing (ICAM), Architecture Part II. Volume IV -Function modelling manual (IDEF0). Waltham, MA, US, SofTech, 1981, 165 p.
- 3. IDEF0. Integration definition for function modeling (IDEF0). Federal Information Processing Standards publication 183, 1993.
- 4. Sanvido, V., Khayyal, S., Guvenis, M., Norton, K., Hetrick, M., Al-Muallem, M., Chung, E., Medeiros, D., Kumara, S. and Ham, I. An integrated building process model. Technical Report no 1, CIC Research Program. The Pennsylvania State University. University Park, PA, US, 1990.
- 5. Laitinen, J. Model Based Construction Process Management. Royal Institute of Technology, Construction Management and Economics. (doctoral thesis), 1998.
- 6. Sheath, D., Woolley, H., Cooper, R., Hinks, J. and Aouad, G. A PROCESS for Change The Development of a Generic Design and Construction Process Protocol, Proceedings of the International Construction Information Technology Conference (InCIT '96), Sydney, Australia,

April 1996, The Institution of Engineers, Australia, 1996.

- 7. Aouad, G., Hinks, J. Cooper, R., Sheath, D. M., Kagioglou, M. and Sexton, M. An IT Map for a Generic Design and Construction Process protocol, Journal of Construction Procurement, November 1998. Vol 4, No 1, pp. 132-151.
- 8. Karhu, V. Proposed new method for construction process modelling. International Journal of Computer Integrated Design and Construction Vol. 2 No 3, pp. 166-182, 2000.
- 9. MoPo. A Royal Institute of Technology website for MoPo project at http://www.mopo.org/, 2000.
- Hoffner, L. Projekteringsprocessen vid egen regiprojekt hos JM Byggnads AB. En modellering och analys av processen och dess ingående dokument. (The design stage of the building process at JM Byggnads AB. A modelling and analysis of the process and the documents involved). Master's thesis no. 318. (In Swedish), Department of Construction Management and Economics, Royal Institute of Technology, Stockholm, Sweden, 1997.
- Austin S, Baldwin A, Li B and Waskett P. Development of the ADePT methodology. Department of Civil and Building Engineering, Loughborough University, Loughborough, UK. (ISBN 1 897911 06 8), 1998, (Interim report, unpublished)
- Mayer, R. J., Benjamin, P. C., Caraway, B. E. and Painter, M. K. A framework and a suite of methods for business process reengineering, http://www.idef.com/articles/framework/framework pt1.htm, 1998.
- 13. Viswanadham, N. and Narahari, N. Performance Modelling of Automated Manufacturing Systems. Prentice-Hall, Englewood Cliffs, New Jersey, USA, 1992.
- 14. Volkhard, F. Planung und Steurung komplexer Bauprozesse durch Simulation mit modifizierten höheren Petri-Netzen. Kassel, Germany. PhD thesis (In German), 1989.
- 15. Wakefield, R. & Damrianant, J. Petri Net Modelling. A tool for construction process reengineering. International Journal of Computer Integrated Design and Construction. Vol 1, No 2, 1999, pp 20-34.
- Tanhuanpää, V-P. and Lahdenperä, P. Rakentamisprosessin malli. Toteutumatiedot rakennushankkeesta [Construction process model. Actualized data of an office project]. Espoo. Technical Research Centre of Finland, VTT Tiedotteita – Meddelanden – Research Notes 1768.(in Finnish), 1996.
- 17. ISO. ISO International Standard DIS 10303 (STEP). Part 11: The EXPRESS Language Reference Manual, 1994.
- 18. Karhu, V. Using a database approach for construction process modelling. Submitted to Journal of Computer-aided civil and infrastructure engineering, in August, 2000.
- Karhu, V. and Lahdenperä, P. A formalised process model of current Finnish design and construction practice. International journal of construction information technology, Vol. 7 No 1, 1999, pp. 51-71.